

MARSH MERCER KROLL GUY CARPENTER OLIVER WYMAN Consulting. Outsourcing. Investments.



### October 25/26, 2010

## New Mexico State University (NMSU) Stakeholder meetings presentation

Wendy Stone Denver, CO

www.mercer.com

### **Table of contents**

- I. NMSU goals
- II. 2009 marketplace trends
- III. Overview of NMSU industry specific benchmark findings
- IV. Strategic next steps
- Appendix
  - A. Current benefit offerings

### **Disclaimer**

Mercer has prepared these projections exclusively for NMSU, to estimate the impact of federal health care reform. These estimates may not be used or relied upon by any other party or for any other purpose than for which they were issued by Mercer. Mercer is not responsible for the consequences of any unauthorized use.

All projections are based on the information and data available at a point in time. They are subject to unforeseen and random events and so must be interpreted as having a range of variability from the estimate.

Further, the estimates set forth in this report have been prepared before regulations needed to implement the Patient Protection and Affordable Care Act (PPACA) and Health Care Education and Reconciliation Act have been issued, including clarifications and technical correction, and without comprehensive financial calculations that may be required. (For example, some health care reform provisions will likely involve calculations at the individual employee level.) Accordingly, these estimates are not an actuarial opinion. Financial and design decisions should be made only after NMSU'S careful consideration of alternative future financial conditions and legislative scenarios, and not on the basis of the estimates illustrated here.

The information contained in this document and in any attachments is not intended by Mercer to be used, and it cannot be used, for the purpose of avoiding penalties under the Internal Revenue Code or imposed by any legislative body on the taxpayer or plan sponsor.



# NMSU goals

### NMSU's goals

- Control cost but ensure that changes have minimal impact to employees
- Provide a competitive, well-rounded benefit program
- Provide employees with choice
- Ensure that employees recognize the value of their benefit offerings
- Implement a 3-5 year benefits strategy
- Develop a forward-looking strategic benefit plan that includes the following:
  - Delivers value to employees and their families
  - Supports the NMSU culture
  - Considers cost-value measurements
  - Include assessment of the current benefit offerings for both active employees and retirees including:
    - Evaluation of plan design, claims data, financial impact and funding structure
    - Recommendations to the plan design and/or funding based on analysis of NMSU data, industry benchmarks, and performance data.

### NMSU's goals

- Evaluation of benefit programs include, but are not limited to:
  - Medical/Rx
  - Dental
  - Vision
  - Life/supplemental life/AD&D
  - LTD
  - Pre-tax premium/FSA
  - EAP
  - Retiree benefits
  - Retirement
  - Deferred comp (403b and 457)
  - Tuition remission and dependent tuition discount
  - Sick leave
  - Sick leave bank
  - Annual leave
  - Employee health center
  - AggieFit discounts athletics, golf, tennis



## 2009 marketplace trends

### About the survey

• The employer groups used in this presentation are:

Employers	Number of participants
Colleges and Universities 500+	85
Nonprofit 500+	398
Southwest 500+	104

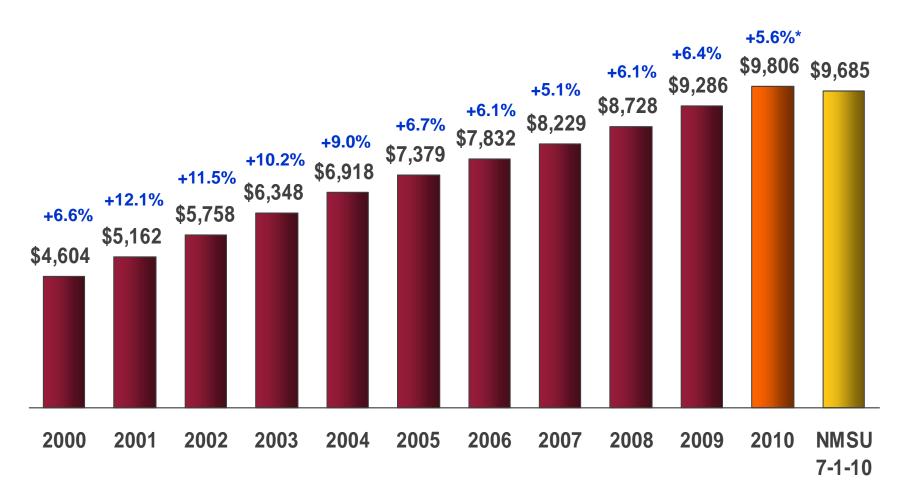
National 500+

1791

The map below shows which states fall into each of the four major geographic regions:



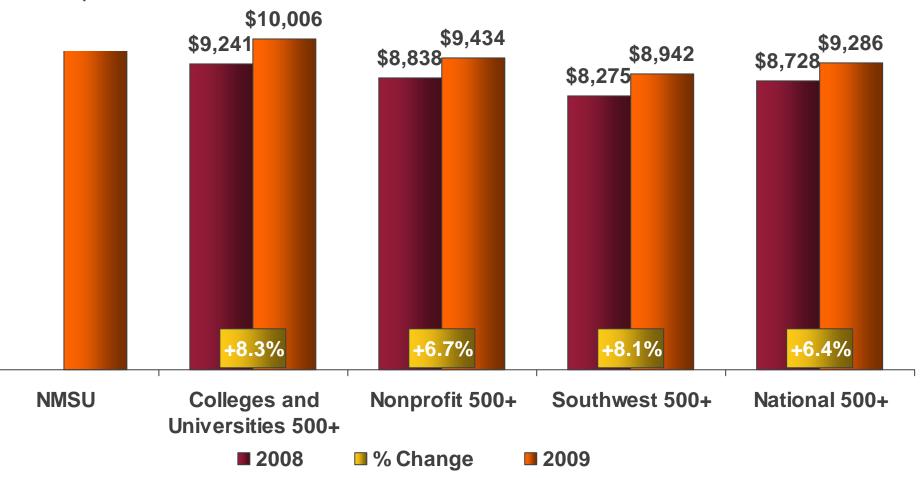
### Total health benefit cost for active employees up 6.4% in 2009 Large employers



\*Average increase projected for 2010 after changes; increase of 8.8% predicted before changes.

### Average total health benefit cost\* per employee

\$9,685



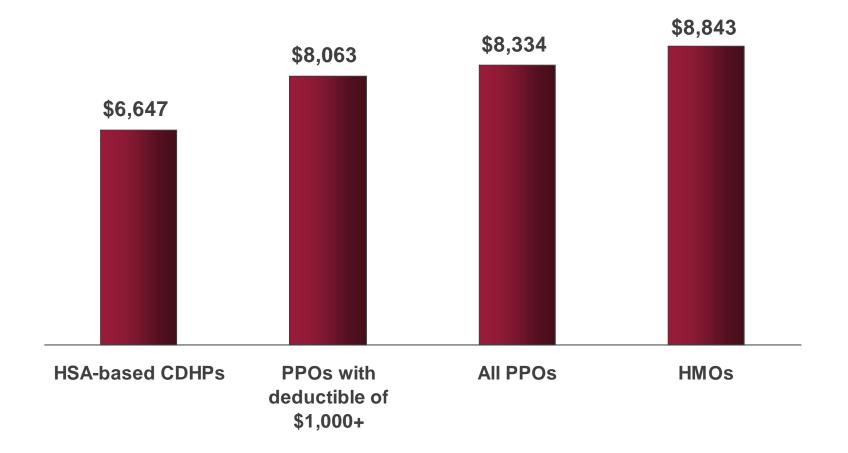
\*Total health cost includes medical, dental, Rx and vision when employer paid.

### Actions taken to reduce cost increases for 2010

	Colleges and Universities 500+	Nonprofit 500+	Southwest 500+	National 500+
Increased deductibles, copays, OOP max	37%	42%	37%	42%
Renegotiate vendor ASO fees	37%	36%	32%	40%
Add/renegotiate performance guarantees	24%	25%	26%	25%
Audit plans	51%	50%	41%	46%
Put medical plan out to bid	34%	37%	33%	42%
Put components of plan out to bid (such as pharmacy or behavioral health)	20%	21%	26%	24%
Eliminate high-cost or more generous medical plan(s)	6%	12%	11%	15%

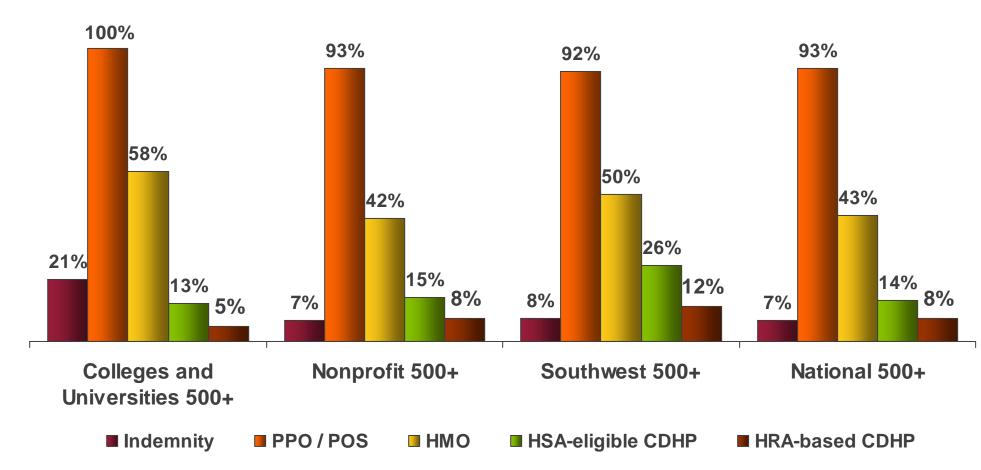
### HSAs are significantly less costly than PPOs – even highdeductible PPOs – and HMOs

Average cost per employee among large employers

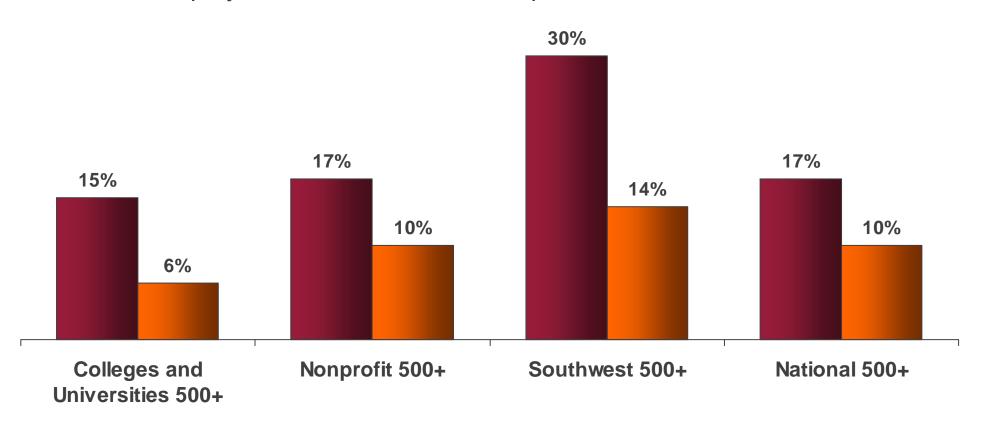


### Type of medical plan offered

Percent of employers offering each type of medical plan



### Very likely to offer account-based CDHP in 2010 Includes employers that offered a CDHP prior to 2010



With a Health Savings Account

With a Health Reimbursement Arrangement

### **PPO/POS** funding method

### **Colleges and Universities 500+**

10%	18%	56%	16%		
Nonprofi	t 500+				
8%	16%	60%	16%		
Southwe	st 500+				
6%	19%	65%	10%		
National 500+					
10%	20%	62%	8%		

Conventionally insured
Self-funded with stop-loss

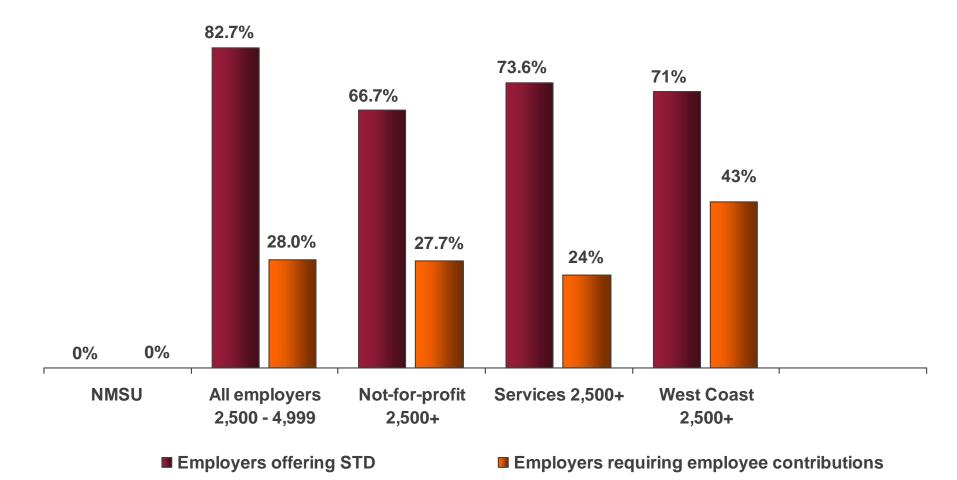
Experience-rated

Self-funded without stop-loss

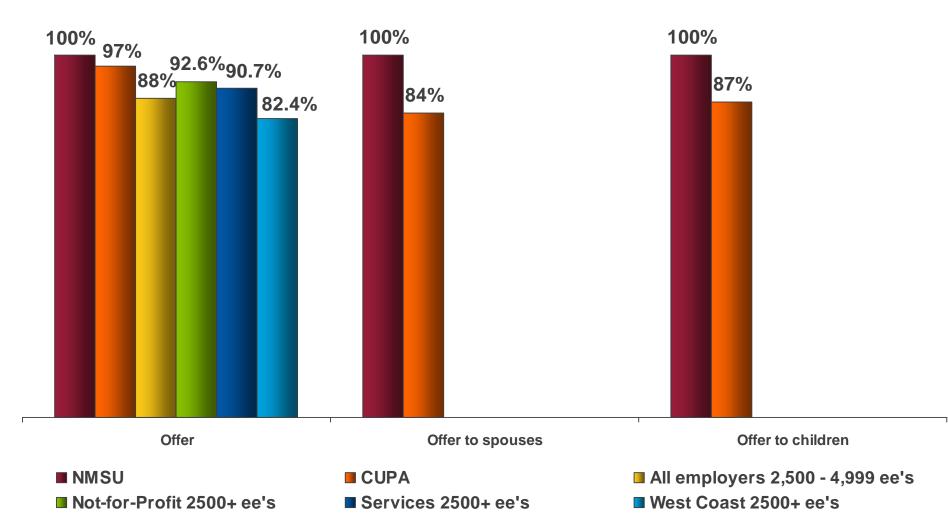
### **Voluntary insurance benefits offered**

	Colleges and Universities 500+	Nonprofit 500+	Southwest 500+	National 500+
Disability	87%	. 85%	81%	81%
Vision	71%	71%	81%	70%
Accident	49%	53%	56%	52%
Whole/Universal Life	34%	52%	46%	49%
Cancer/Critical Illness	16%	39%	33%	34%
Long-Term Care	66%	45%	38%	34%
Auto/Homeowners	24%	22%	23%	17%
Travel	27%	18%	15%	17%
Hospital Indemnity	1%	12%	14%	13%
Pet	10%	9%	9%	6%

### **Prevalence of organizations offering STD coverage** Towers Watson 2010/2011 survey and CUPA HR 2008 survey



### Tuition assistance Towers Watson 2010/2011 survey and CUPA HR 2008 survey





# Overview of NMSU benchmark findings

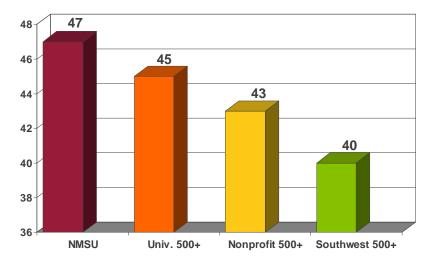
### **Overview of NMSU benchmark findings**

- Mercer 2009 Health and Benefits Survey Data Benchmarks
  - Colleges and Universities 500+
  - Non-profit 500+ (includes Universities)
  - Southwest 500+
- General
  - NMSU percentage of employees waiving coverage (21%) is higher than the benchmarks
  - Medical employee contributions
    - PPO and HMO two higher salary tiers are higher than benchmarks in dollar and percentage for single and family coverage
    - Aggregate employer contribution percentage (total and for each plan) 65%
- Potential for plan cost impact
  - NMSU's average age is higher than the benchmarks
  - NMSU's percentage of employees electing dependent coverage is higher than the benchmarks
  - Total plan cost (medical, dental for NMSU benchmarks include vision)
    - NMSU's plan cost is higher than the Southwest and Non-profit benchmark

### **Overview of NMSU benchmark findings**

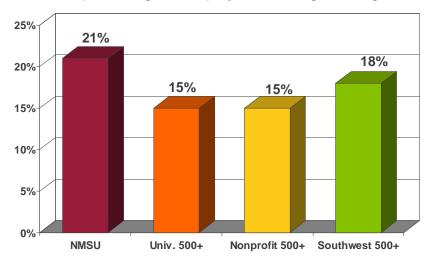
- Medical plan cost
  - Most employees enrolled in the BCBS PPO plan (second highest enrollment in Presbyterian HMO plan)
    - BCBS PPO plan is costing the most per employee per year (PEPY) and is higher than the benchmarks
    - Presbyterian HMO plan cost is inline with the Colleges and Non-profit benchmarks but higher than Southwest
- Medical plan design
  - PPO plans in line with benchmark data except that the inpatient admission copay is higher
  - HMO plans have less rich benefits than the benchmark data
- Dental plans/contributions
  - Cost is higher than Colleges & Universities 500+ and Non-profit 500+ benchmarks
  - Cost is under the Southwest 500+ benchmark
  - Annual maximum is higher than benchmarks
  - Employee contributions less than benchmarks by dollar and percentage
    - Employer contribution percentage 60%

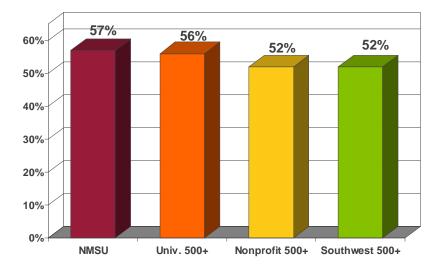
### **Overview of NMSU benchmark findings – 2009 plan year**



Average ee age

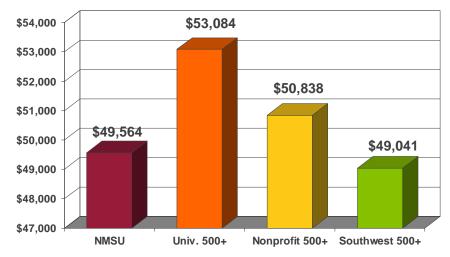
#### percentage of employees waiving coverage



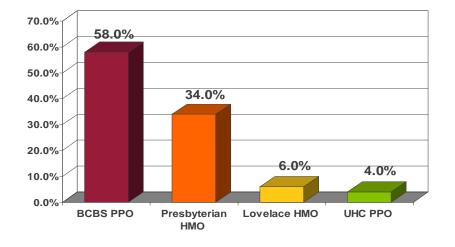


% ee's electing dependent coverage

average salary



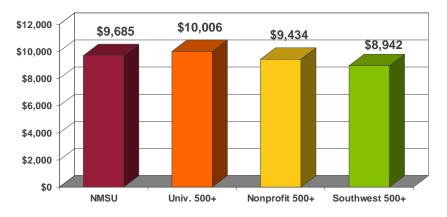
### **Overview of NMSU benchmark findings – 2009 plan year**



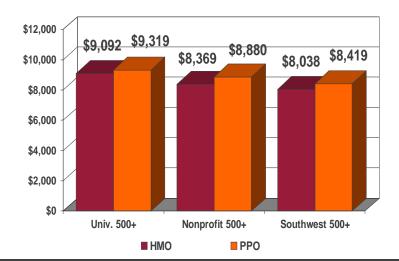
### Enrollment by plan

Total health benefit cost (medical and dental

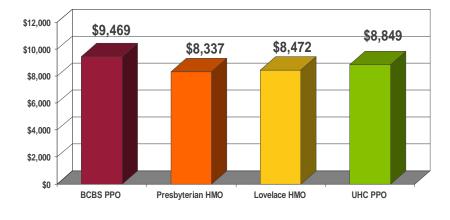
for NMSU – benchmarks include vision)



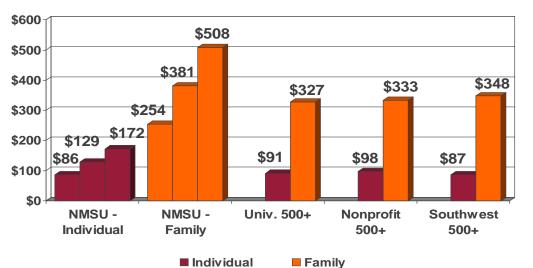
PEPY plan cost

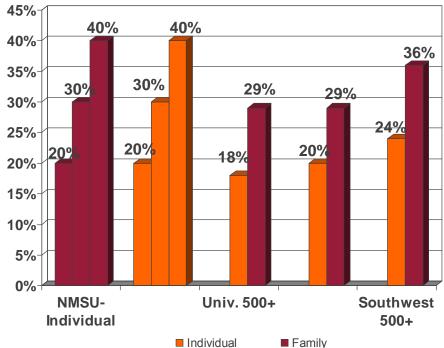


PEPY plan cost

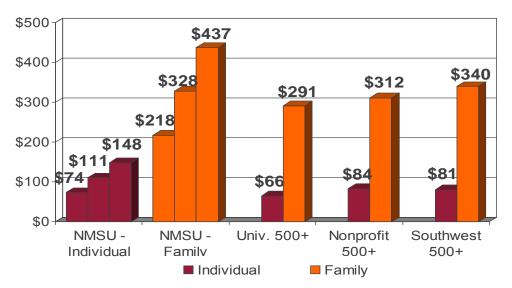


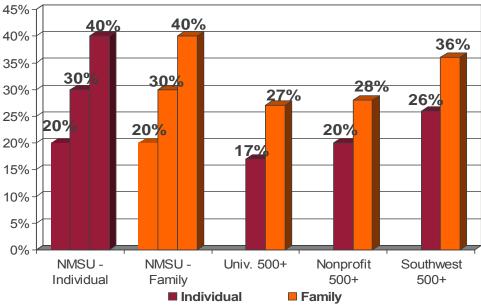
### **Overview of NMSU benchmark findings – 2009 plan year** PPO Contributions





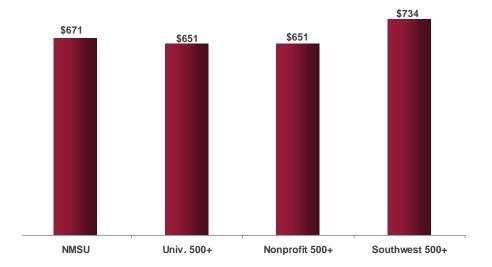
### **Overview of NMSU benchmark findings – 2009 plan year** HMO Contributions

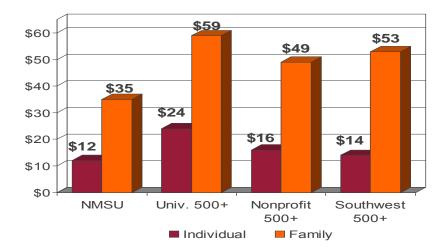


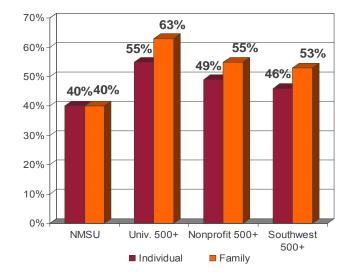


### **Overview of NMSU benchmark findings – 2009 plan year**

Dental plan cost and contributions







## Dental plan design

	NMSU	Colleges and Universities 500+	Nonprofit 500+	Southwest 500+	National 500+
Median deductible	\$50	\$50	\$50	\$50	\$50
Median maximum annual benefit	\$1,750	\$1,250	\$1,500	\$1,500	\$1,500
Includes orthodontic lifetime max (% of employers)	Yes	93%	94%	89%	88%
Services covered``					
Sealants	Through age 15	81%	78%	84%	81%
Implants	Yes	59%	54%	58%	53%
Adult orthodontics	Yes	37%	39%	46%	36%
Treatment of TMJ	No	18%	19%	22%	19%
Posterior composites	Yes?	34%	27%	29%	31%



Overview of ideas for change

- NMSU's health insurance per active employee appears high when compared collectively with other data, including NMSU's own retiree cost data
  - It is suggested NMSU move to a higher deductible plan with a "buy up" option to still remain competitive with other universities based on benchmark data
  - It is suggested that NMSU consider changes like moving to a Health Savings Account for the 2012 plan year
- Benchmark data shows that NMSU is noncompetitive in your approach to life, LTD and STD coverage, so there is the opportunity for expansion of these benefits
  - The cost impact could be reduced under a buy-up option
  - The sick leave bank is not as common amongst benchmarked employers
    - NMSU should consider evaluating moving to a STD plan
- NMSU would be noncompetitive if you reduced tuition waiver opportunities
  - Plan design opportunities to maintain competitive benefits
    - Options include, reimbursement structure, or pay for pass structure

Plan review and design alternatives – July 1, 2011 plan year

- Move from State Plan to own self-funded medical and dental plans
- Consolidate medical plan offerings to two plans with base/buy-up plan strategy
- Consolidate medical "risk" under one carrier to avoid adverse selection exposure (if network access allows)
- Implement a defined contribution approach on the medical plan
- Evaluate a pharmacy carve-out with stand-alone pharmacy vendors versus carrier programs
- Evaluate carving out the stop loss for additional premium savings
- Evaluate dental plan design to align to benchmarks
- Evaluate medical and dental plans/employee contributions compared to benchmarks for attraction/retention
- Provide employees with benefit statements to reflect NMSU's contribution to benefits

Plan review and design alternatives – July 1, 2011 plan year

Implement required Health Care Reform changes

Some changes include:

- No health FSA or HSA reimbursements available for over-the-counter medication
- Dependent coverage provided for children to age 26 if dependent lacks access to other employer sponsored coverage (if lose grandfathered status other coverage is removed)
- Eliminate pre-existing condition exclusions for covered children under age 19
- Remove annual maximums (if considered "essential")
- Remove lifetime maximums (all NMSU plan general lifetime maximums are unlimited)
- Implement the required Mental Health Parity changes

Plan review and design alternatives – July 1, 2012 plan year

- Review and evaluate the retiree medical plans (1-1-12 renewal date) for potential cost savings
  - Evaluate moving the retirees under the active medical plan
  - Evaluate stand-alone retiree plan design for cost savings
  - Evaluate retiree cost share
- Consider implementing a wellness incentive strategy to integrate with AggieFit and impact member behavior and mitigate future claim cost increases
- Evaluate current sick leave bank/LTD plan for better management of claims and reduction in liability
- Evaluate needs for STD and LTD programs
- Market life/disability to move under one carrier for additional premium savings by consolidating risk

## MERCER



MARSH MERCER KROLL GUY CARPENTER OLIVER WYMAN

Services provided by Mercer Health & Benefits LLC